## 42Y65 Series - IP65 Sealed High Torque Stepper Motors - Splashproof



- NEMA 42 Frame Size
- 1.8° Step Angle
- High Torque Up to 4036 oz-in
- Splashproof IP65 Sealed Stepper Motor
- High Step Accuracy and Resolution
- Low Vibration and Noise
- Keyway as Standard
- Can be Customized for
  - Winding Current
  - Shaft Option
  - Cables and Connectors
- CE Certified and RoHS Compliant



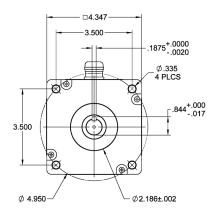
The 42Y65 Series High Torque Stepper Motors are designed to withstand splashdown, humid or damp environments, and water sprayback conditions. The IP65 sealed properties ensure that moisture be kept out of the motors internal electronics. In addition, these motors provide the highest possible torque available in a sealed size 42 stepper. The 42Y65 series is an excellent choice for lab automation, biotech, and semiconductor automation equipment, just to name a few. Customized options are also available upon request.

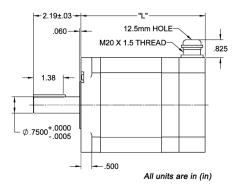
See Accessories on our website for optional motor adders such as encoders, brakes, cables and connectors. For gearbo opitons, see our GBPH Series gearboxes. For compatible drivers, consider our popular MBC082561, MBC10641 and MBC12101 drivers or Driver Packs.

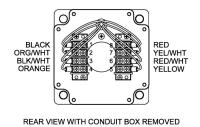
	Model #	NEMA Size	Bipolar Torque (oz-in)	Series Current (A)	Unipolar Current (A)	Parallel Current (A)	Unipolar Inductance (mH)	Rotor Inertia (oz-in-sec²)	Shaft Diameter (in)	# of Terminals	Weight (lbs)	L Length (in)
	42Y65112S-CB8	42	1700	4.25	6.0	8.5	2.9	0.102	0.75	8	13.5	5.71
4	42Y65212S-CB8	42	2974	4.25	6.0	8.5	10.5	0.154	0.75	8	18.5	7.09
4	42Y65312S-CB8	42	4036	4.25	6.0	8.5	12.0	0.229	0.75	8	26.0	9.09

Notes: Custom cables, connectors, and windings are available upon request.

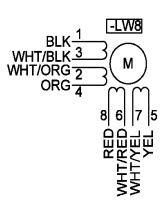
L010397







Connection	Lead Wire Connection	Lead Wire Color	Terminal #
4 - Lead Bipolar Series MBC or MLA Series	(A) (/A) (B) (/B) None None	Black Orange Red Yellow White/Black & White/Orange White/Red & White/Yellow	1 4 8 5 2 & 3 6 & 7
4 - Lead Bipolar Parallel MBC or MLA Series	(A) (/A) (B) (/B)	Black & White/Orange Orange & White/Black Red & White/Yellow Yellow & White/Red	1 & 2 3 & 4 7 & 8 5 & 6
6 - Lead Unipolar BLD, TM Series	Phase 1 Phase 3 Phase 2 Phase 4 Common Phase 1 & 3 Common Phase 2 & 4	Black Orange Red Yellow White/Black & White/Orange White/Red & White/Yellow	1 4 8 5 2 & 3 6 & 7



Step Angle Accuracy:	±1.5%	Insulation Resistance:	Class B
Resistance Accuracy:	±10%	Dielectric Strength:	100M ohms @ 500VAC
Inductance Accuracy:	±20%	Shaft Radial Play:	20lbs
Temperature Rise:	80°C Max (2 Phases On)	Shaft Axial Play:	13lbs
Ambient Temperature:	-20° to +50°C	Max Radial Force:	49.5 lbs (0.79" from flange)
Insulation Type:	Class B	Max Axial Force	13.5 lbs-Force